# Watching the Insolvency and Bankruptcy Code work: one year of IBC

Finance Research Group IGIDR

April 27, 2018

## Role of empirics in bankruptcy policy

Bankruptcy policy cannot be firmly rooted in reality until empirical evidence about bankruptcy is gathered widely and routinely. (Sullivan, Warren, and Westbrook 1987)

- US Bankruptcy Cases state-wise cases commenced, terminated and pending
- Chapter-wise bankruptcy proceeding indicating nature of debt and re-organisation
- ► Time taken for disposal of bankruptcy cases
- Adversary proceedings filed, terminated and pending
- Assets and liabilities of public debtors in bankruptcy

## Objective

- 1. Observe the economic impact of the IBC;
- 2. Observe the role of the institutions under the IBC:
  - 2.1 Insolvency Professionals
  - 2.2 Information Utilities
  - 2.3 the Insolvency and Bankruptcy Board of India
  - 2.4 the judiciary.

## Economic impact of the law

- 1. Does the law improve balance between rights of creditors and the debtor?
- 2. Does the law empower various types of creditors when the firm defaults?
- 3. Does the law empower only large sized debt holders?

## The role of the judiciary

- 1. Do the NCLT cases reflect a geographical spread of the insolvency cases?
- 2. Does the NCLT function within the timelines set in law?
- 3. Is the role played by the NCLT as visualised within the IBC?

## The insolvency cases dataset

- ▶ Sample period: 1st December, 2016 to 30th November, 2017
  - ▶ 831 orders of the NCLT
  - Aggregate observations and observations around a specific event or during a specific time:
    - ▶ Q1 = 1st December, 2016 to February 28, 2017
    - Q2 = 1st March, 2017 to 31st May, 2017
    - Q3 = 1st June, 2017 to 31st August, 2017
    - Q4 = 1st September, 2017 to November 30th, 2017.
- 23 fields binary values, numerical values, qualitative categories
- Hand collected data.

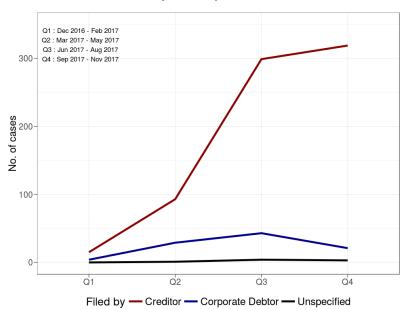
Part I - Economic impact of the law

## Who is using the IBC?

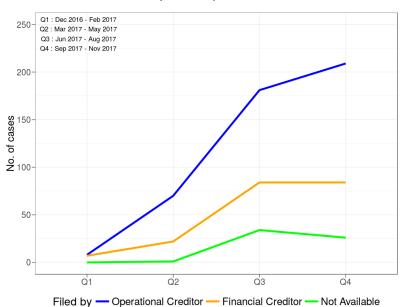
#### Who triggered the IBC?

	Q1	Q2	Q3	Q4	Total
No. of petitions filed	19	123	346	343	831
Creditors	15	94	294	322	726
Operational creditors	8	70	181	209	468
Financial creditors	7	22	84	84	197
Unkown	0	2	29	29	61
Debtors	4	29	43	21	97
Unknown applicants	0	0	9	0	8

## Who triggered the IBC (contd.)?



## Who triggered the IBC (contd.)?



## Types of creditors

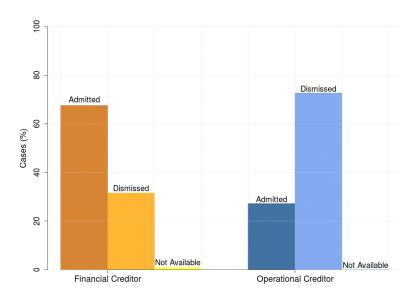
#### Types of operational creditors

Vendors	223
Employees	25
Others	27
Unkown	193
Total	468

## What is happening to the cases filed?

#### Admission and dismissal rates

	Total	Admitted	Dismissed	Not known
	831	337	489	5
Creditors	726	260	463	3
Operational creditors	468	127	340	1
Financial creditors	197	133	62	2
Unknown creditor	61	0	61	0
Corporate debtor	97	77	20	0
Unknown applicant	8	0	6	2



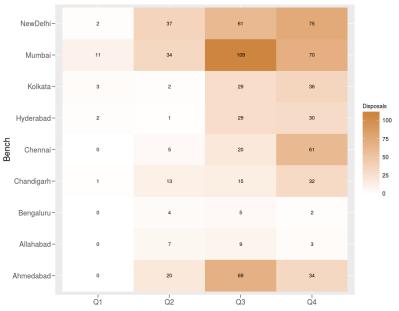
## Appeals

#### Appeal rates

	Total	No. of orders appealed
	831	117
Creditors	726	110
Operational creditors	468	83
Financial creditors	197	26
Corporate debtor	97	7

Part II - Role of the judiciary

## Disposal across benches



#### Duration of cases

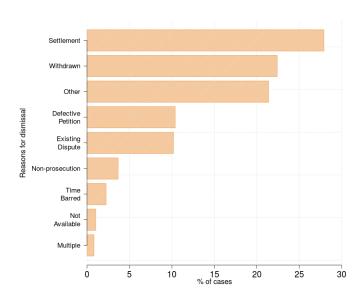
T0: Date of filing

T1: Date of first hearing T2: Date of final disposal

Stages	Observations	Median time
		(in days)
T0 to T1	69	14
T1 to T2	211	16
T0 to T2	115	34

Time taken for disposal of petitions

## What kind of cases are being dismissed?



## What kind of cases are being dismissed? (contd.)

- Cases where the NCLT has taken a view on the solvency of the debtor. Cases have been dismissed because:
  - ▶ Debtor could demand receivables from other counter-parties and fix the financial health of the company.
  - Debtor's balance sheet is healthy enough.
- ▶ SC, NCLT and NCLAT allowed settlement post admission.

#### Findings:

► Corporate debtors are not *yet* using resolution framework as much as we would have liked them to.

- ► Corporate debtors are not *yet* using resolution framework as much as we would have liked them to.
- The number of filings by operational creditors has fallen over time.

- ► Corporate debtors are not *yet* using resolution framework as much as we would have liked them to.
- The number of filings by operational creditors has fallen over time.
- On an average, it takes about a month for a resolution petition to get disposed of.

- Corporate debtors are not yet using resolution framework as much as we would have liked them to.
- The number of filings by operational creditors has fallen over time.
- On an average, it takes about a month for a resolution petition to get disposed of.
- We know (or can get) some answers:
  - 1. Kinds of creditors and debtors.
  - 2. Admission and dismissal rates.
  - 3. Reasons for dismissal.

- Corporate debtors are not yet using resolution framework as much as we would have liked them to.
- The number of filings by operational creditors has fallen over time.
- On an average, it takes about a month for a resolution petition to get disposed of.
- We know (or can get) some answers:
  - 1. Kinds of creditors and debtors.
  - 2. Admission and dismissal rates.
  - 3. Reasons for dismissal.

## Other data for empirical analysis

#### What do we not know?

- 1. What is the size of the debt?
- 2. Whether and to what extent does the debtor get a hearing?
- 3. Time taken to dispose off petitions.
- 4. Number of interim orders.
- 5. Data from appellate tribunal.
- 6. Outcome of resolution process.
- 7. Decision making at the level of the creditors' committee.
- 8. Costs of insolvency proceedings.

#### Thank you.

Find the dataset at https:

